SEI WEBINAR SERIES | Keeping you informed of the latest solutions

Carnegie Mellon University

This video and all related information and materials ("materials") are owned by Carnegie Mellon University. These materials are provided on an "as-is" "as available" basis without any warranties and solely for your personal viewing and use.

You agree that Carnegie Mellon is not liable with respect to any materials received by you as a result of viewing the video, or using referenced websites, and/or for any consequences or the use by you of such materials.

By viewing, downloading, and/or using this video and related materials, you agree that you have read and agree to our terms of use (www.sei.cmu.edu/legal/).

Distribution Statement A: Approved for Public Release; Distribution is Unlimited

© 2017 Carnegie Mellon University.

[Distribution Statement A: Approved for Public

Release: Distribution is Unlimited

Copyright 2017 Carnegie Mellon University

This material is based upon work funded and supported by the Department of Defense under Contract No. FA8721-05-C-0003 with Carnegie Mellon University for the operation of the Software Engineering Institute, a federally funded research and development center.

Any opinions, findings and conclusions or recommendations expressed in this material are those of the author(s) and do not necessarily reflect the views of the United States Department of Defense.

NO WARRANTY. THIS CARNEGIE MELLON UNIVERSITY AND SOFTWARE ENGINEERING INSTITUTE MATERIAL IS FURNISHED ON AN "AS-IS" BASIS. CARNEGIE MELLON UNIVERSITY MAKES NO WARRANTIES OF ANY KIND, EITHER EXPRESSED OR IMPLIED, AS TO ANY MATTER INCLUDING, BUT NOT LIMITED TO, WARRANTY OF FITNESS FOR PURPOSE OR MERCHANTABILITY, EXCLUSIVITY, OR RESULTS OBTAINED FROM USE OF THE MATERIAL. CARNEGIE MELLON UNIVERSITY DOES NOT MAKE ANY WARRANTY OF ANY KIND WITH RESPECT TO FREEDOM FROM PATENT, TRADEMARK, OR COPYRIGHT INFRINGEMENT.

[Distribution Statement A] This material has been approved for public release and unlimited distribution. Please see Copyright notice for non-US Government use and distribution.

This material may be reproduced in its entirety, without modification, and freely distributed in written or electronic form without requesting formal permission. Permission is required for any other use. Requests for permission should be directed to the Software Engineering Institute at permission@sei.cmu.edu.

DM-0004538

5 Things You Need to Know for Leading a Successful **Large IT Modernization Project**

Stephany Bellomo Felix Bachmann

Software Engineering Institute Carnegie Mellon University Pittsburgh, PA 15213



Polling Question 2

Have you ever been involved in a modernization effort?

- a) Yes

[Distribution Statement A: Approved for Public

Release; Distribution is Unlimited

Polling Question 3

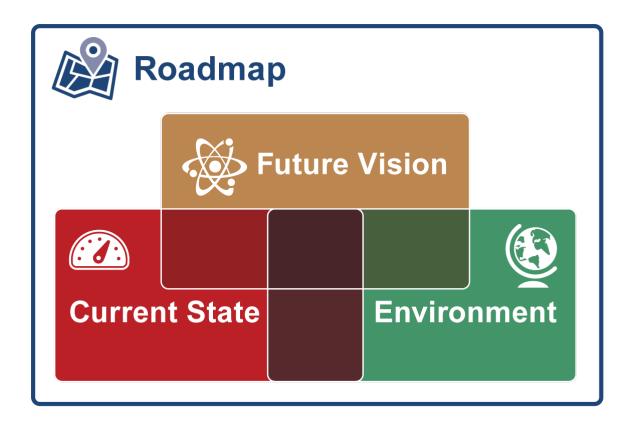
On a scale of 1 to 5 can you rate the success of that effort? (5 being most successful)

- a) 1
- b) 2

[Distribution Statement A: Approved for Public

Release; Distribution is Unlimited

Data Collection



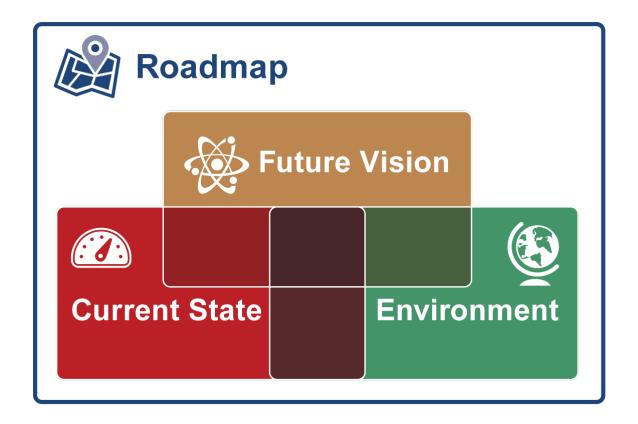
- Know where you want to be
 - "Realistically"
- Know where you are
 - "Honestly"
- Know what you need
 - "Affordably"
- Know how to move forward

[Distribution Statement A: Approved for Public

Release; Distribution is Unlimited

- "Cautiously"

Data Collection



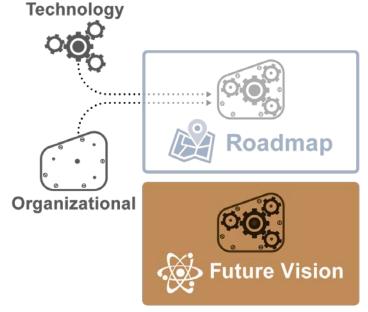
- Know where you want to be
 - "Realistically"
- Know where you are
 - "Honestly"
- Know what you need
 - "Affordably"
- Know how to move forward

[Distribution Statement A: Approved for Public

Release; Distribution is Unlimited

- "Cautiously"

Know where you want to be







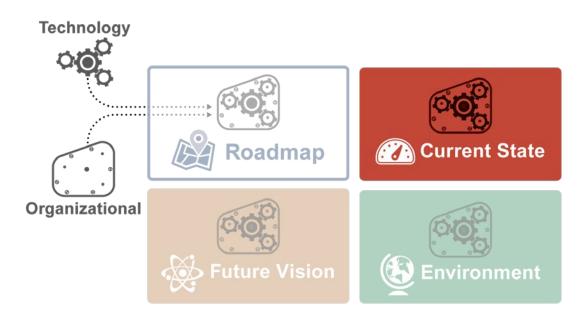
It is easy to list all the great cool things you want to use in the future

- Introducing new technologies. Such as service oriented or perhaps micro services
- Utilizing new hardware, such a multi core
- Ability to support fast and agile feature development

What factors hindered you in the past to always get what you needed?

- New technologies come have a learning curve
- Is there an agreement on the requirements
- Will modernized system require the business processes to change

Know where you are



Conway's Law

Organizations which design systems ... are constrained to produce designs which are copies of the communication structures of these organizations

Conway, Melvin E. (April 1968), "How do Committees Invent?", Datamation, 14 (5): 28-31, retrieved 2015-04-10

Determine which of the implemented solutions caused you to do the modernization.

- Old design principles, such as let the database run everything?
- Plethora of outdated technologies?
- Dependencies that inhibit scaling?

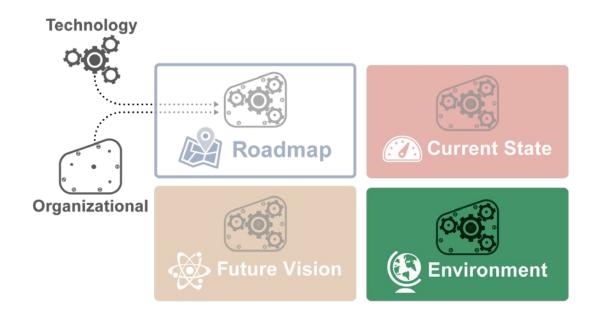
What went wrong in your organization that led to these issues?

- Skill set of your employees?
- Competition between "siloed organizations"?
- Prioritized funding decisions favoring new features?

[Distribution Statement A: Approved for Public

Release: Distribution is Unlimited

Know what you need



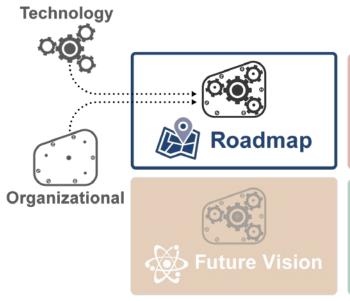
For the endeavor to be successful you need tool support and adjusted processes.

- Automated regression testing?
- Appropriate documentation / models?
- Synchronization of old data model with new data model

If you do not have that support now, what were the reasons?

- Right skill set of the people doing the modernization
- Necessary training in place
- Right contractors selection?
- Enforcement of essential principles?

Know how to move forward







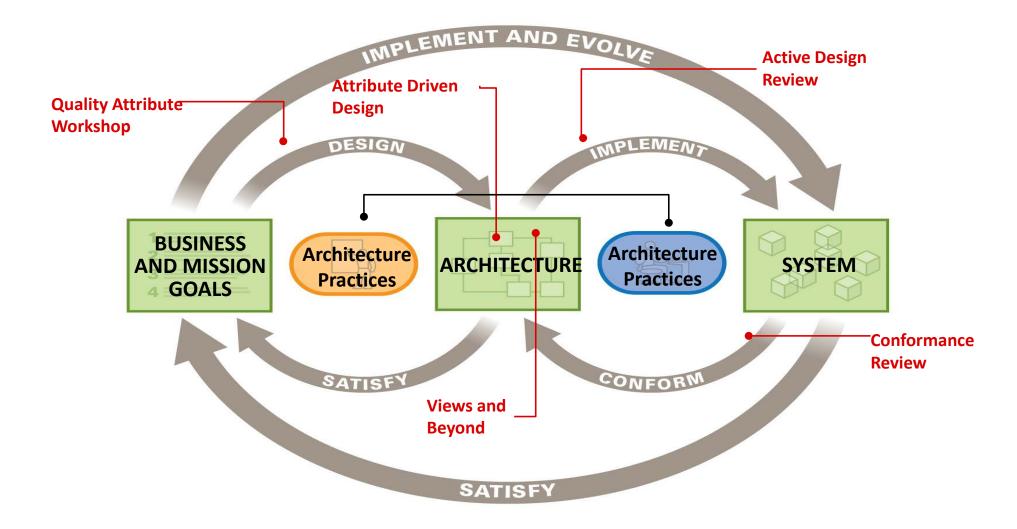
Technical Roadmap

- Use of new technologies is risky.
 - plan for feasibility studies / Prototypes
 - off-the-shelf product integration
- Plan for backing out off a technology in case it shows to be inappropriate

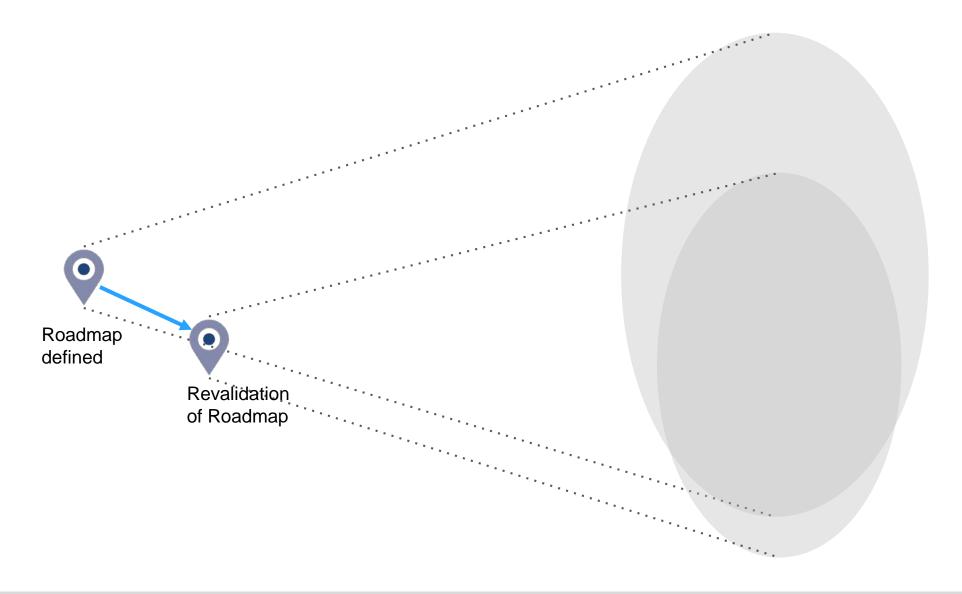
Strategic roadmap supporting technical roadmap.

- Set up a steering group
- Set up the funding model
- Set up review boards
- Set up investment management

Iteratively move forward



Periodically Re-evaluate Roadmap



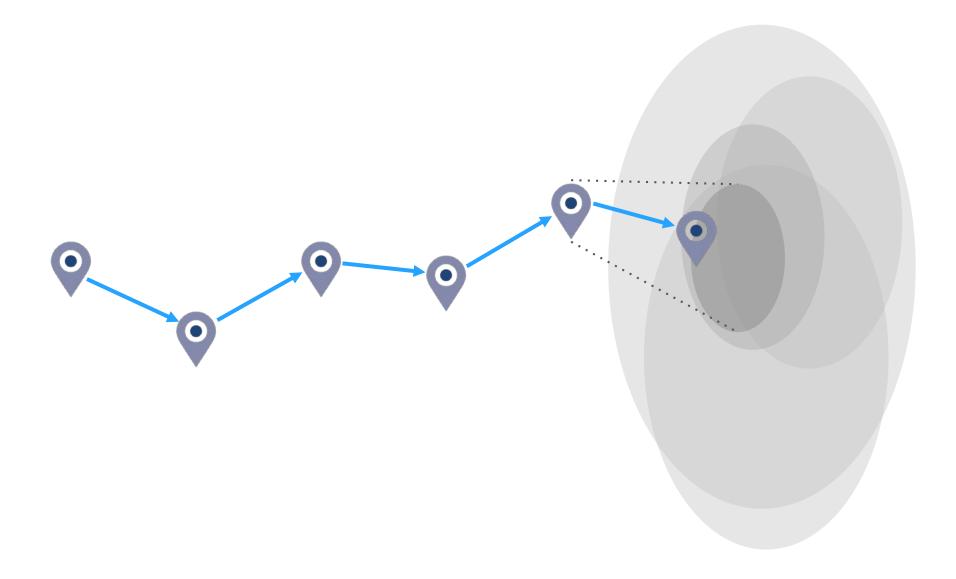
Periodically Re-evaluate Roadmap



[Distribution Statement A: Approved for Public

Release; Distribution is Unlimited

Periodically Re-evaluate Roadmap



Continuously Update the Modernization Artifacts

