Carnegie Mellon University Software Engineering Institute

RESEARCH REVIEW 2020

Automated Design Conformance during Continuous Integration

Robert Nord, Ben Cohen, Shane Ficorilli, James Ivers, John Klein, Lena Pons, Chris Seifried

[DISTRIBUTION STATEMENT A] Approved for public release and unlimited distribution. Copyright 2020 Carnegie Mellon University.

This material is based upon work funded and supported by the Department of Defense under Contract No. FA8702-15-D-0002 with Carnegie Mellon University for the operation of the Software Engineering Institute, a federally funded research and development center.

The view, opinions, and/or findings contained in this material are those of the author(s) and should not be construed as an official Government position, policy, or decision, unless designated by other documentation.

References herein to any specific commercial product, process, or service by trade name, trade mark, manufacturer, or otherwise, does not necessarily constitute or imply its endorsement, recommendation, or favoring by Carnegie Mellon University or its Software Engineering Institute.

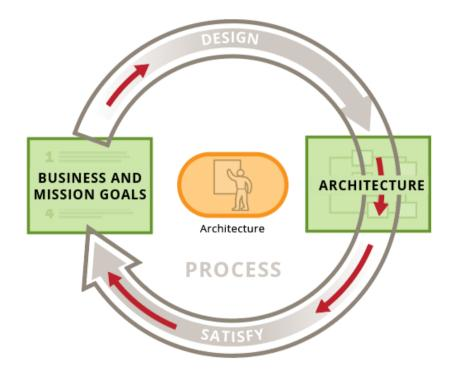
NO WARRANTY. THIS CARNEGIE MELLON UNIVERSITY AND SOFTWARE ENGINEERING INSTITUTE MATERIAL IS FURNISHED ON AN "AS-IS" BASIS. CARNEGIE MELLON UNIVERSITY MAKES NO WARRANTIES OF ANY KIND, EITHER EXPRESSED OR IMPLIED, AS TO ANY MATTER INCLUDING, BUT NOT LIMITED TO, WARRANTY OF FITNESS FOR PURPOSE OR MERCHANTABILITY, EXCLUSIVITY, OR RESULTS OBTAINED FROM USE OF THE MATERIAL. CARNEGIE MELLON UNIVERSITY DOES NOT MAKE ANY WARRANTY OF ANY KIND WITH RESPECT TO FREEDOM FROM PATENT, TRADEMARK, OR COPYRIGHT INFRINGEMENT.

[DISTRIBUTION STATEMENT A] This material has been approved for public release and unlimited distribution. Please see Copyright notice for non-US Government use and distribution.

This material may be reproduced in its entirety, without modification, and freely distributed in written or electronic form without requesting formal permission. Permission is required for any other use. Requests for permission should be directed to the Software Engineering Institute at permission@sei.cmu.edu.

DM20-0781

Software Architecture Enables Our Ability to Innovate



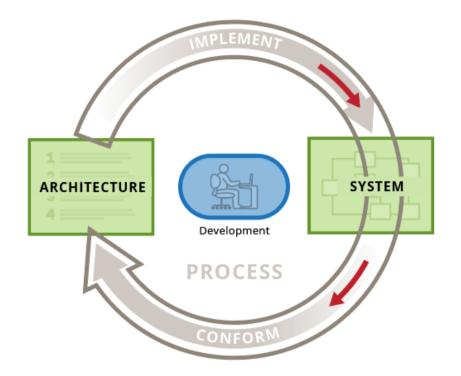
The software architecture community has evolved a body of knowledge that guides design and analysis.

This body of knowledge includes

- design principles
- reference architectures
- architectural design patterns
- deployment patterns
- tactics
- externally developed components

RESEARCH REVIEW 2020

Implications for the System

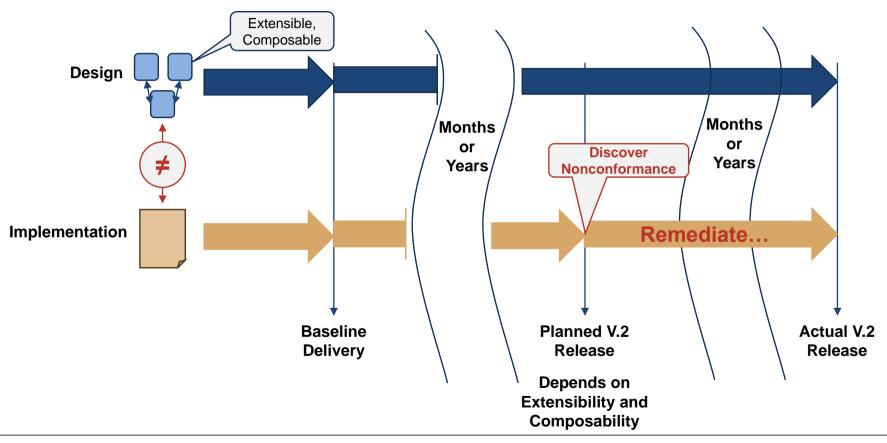


The degree to which a system meets its quality attribute requirements is dependent on architectural decisions.

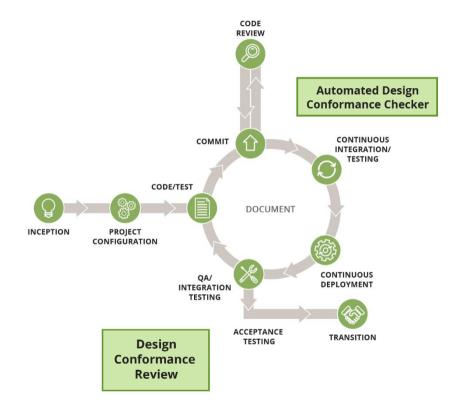
However, architecture can only permit, not guarantee, any quality attribute.

For the implementation to exhibit the quality attributes engineered at the architectural level, it must conform to the architecture.

Software Nonconformance Problem



Project Objective



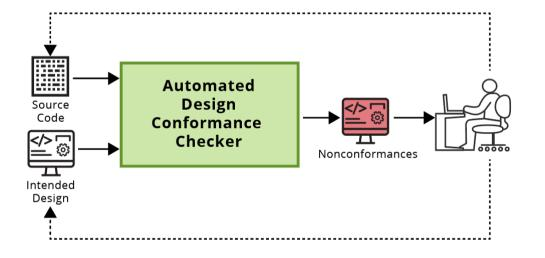
An automated design conformance checker integrated into a continuous integration workflow will reduce time to detect violations from months or years to hours.

Automation enables early detection and allows remediation before the violation gets "baked in" to the implementation.

Detection of nonconformances allows program managers to hold developers (contractor or organic) accountable.

RESEARCH REVIEW 2020

Create an Automated Design Conformance Checker

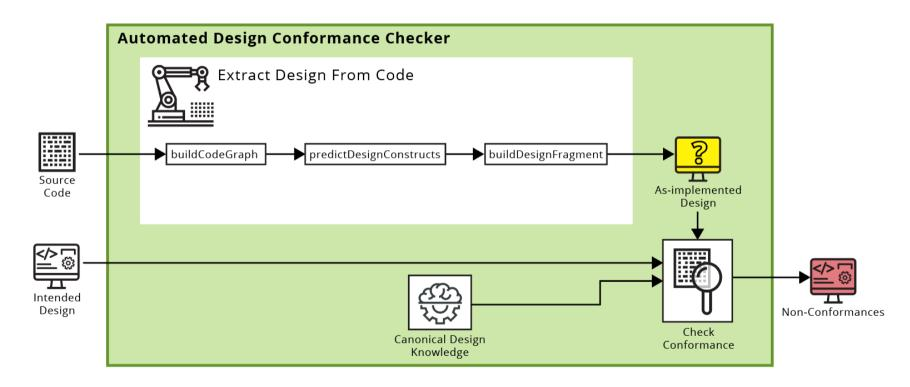


A design conformance checker automatically checks that the source code reflects the intended design and reports nonconformances.

Recommendations correctly identify nonconformance, precision >.90 and detect at the commit that introduces nonconformance > 90%

Apply developer feedback to improve accuracy and significance within project contexts.

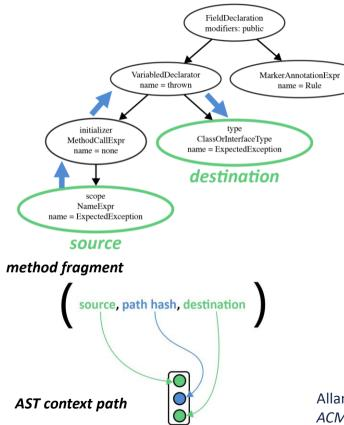
Building on Code Analysis, Software Architecture, Machine Learning, and Continuous Integration



Automated Design Conformance during Continuous Integration © 2020 Carnegie Mellon University

```
RESEARCH REVIEW 2020
```

Machine Learning for Source Code



Initial applications applied off-the-shelf machine-learning tools with hand-extracted features.

Subsequent applications use the source code itself within machine learning drawing inspiration from natural language processing (NLP).

Current applications promise new machinelearning models informed by programminglanguage semantics.

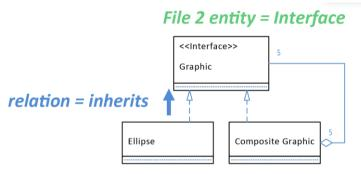
Allamanis et al. (2018). A Survey of Machine Learning for Big Code and Naturalness. ACM Computing Surveys, Article No 81.

Carnegie Mellon University Software Engineering Institute

Automated Design Conformance during Continuous Integration

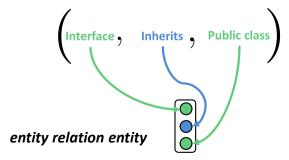
RESEARCH REVIEW 2020

What Is a Good Feature Set for Architecture Design?



File 1 entity = Public class

design fragment



Representing the code as a graph of entities provides insight into structure.

Modeling context in the form of relations can improve prediction performance.

Design constructs are traceable to a wider range or larger portion of the code base.

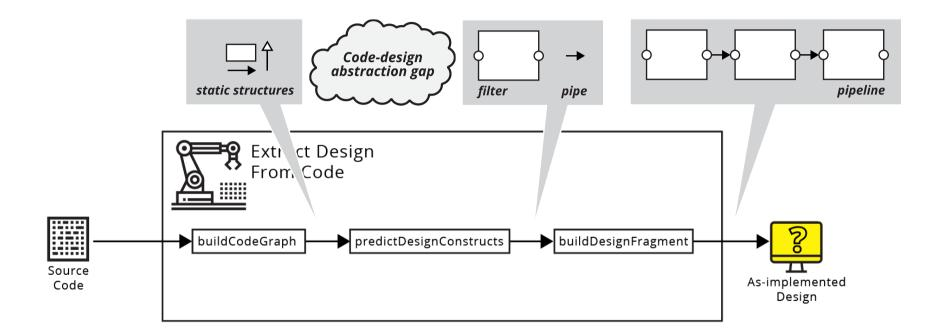
Common intermediate representation of object-oriented design.

Extensible representations allow data from different sources to be integrated.

Kurz (2019). **The Vectors of Code: On Machine Learning for Software.** *SEI Blog, Software Engineering Institute, Carnegie Mellon University.*

Nord (2020). Using Machine Learning to Detect Design Patterns. SEI Blog, Software Engineering Institute, Carnegie Mellon University.

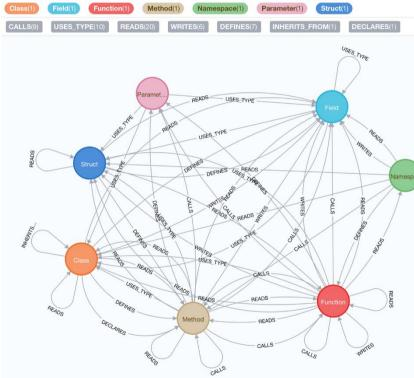
Code-Design Abstraction Gap



Ivers et al. (2019). **Can Al Close the Design-Code Abstraction Gap?** International Workshop on Software Engineering Intelligence, IEEE/ACM International Conference on Automated Software Engineering (ASE).

Carnegie Mellon University Software Engineering Institute Automated Design Conformance during Continuous Integration © 2020 Carnegie Mellon University

Build Graph



Schema Visualization: Neo4j Browser

Static code analysis tool extracts structural information from C++ object-oriented code.

Sample graph sizes:

Blobby Warriors github.com/visusnet/Blobby-Warriors

- 48K code lines
- 8,799 nodes and 50,411 relations

Hotspot (Qt framework) github.com/KDAB/hotspot

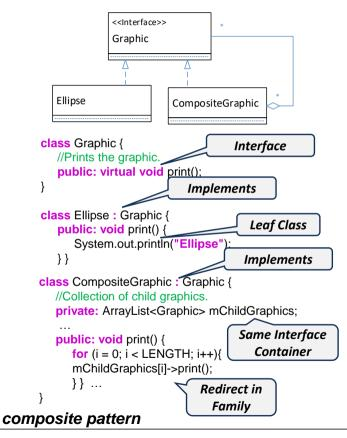
- 8K code lines
- 2,648 nodes and 11,427 relations

Sample Industry System

- 1,587K code lines
- 274,199 nodes and 1,057,595 relations

Carnegie Mellon University Software Engineering Institute

Engineer Features



Structural and behavioral features link elements though relations.

Structural

- Degree of Accessibility, Virtuality <u>interfaceMethods(c) =</u> [{m | m ∈ M_{DEC}(c) ∧ Public(m) ∧ Abstract(m)}]
- Association

 $\frac{methodParam(c1,c2)}{true iff \exists p \in PAR(M_{DEC}(c1)) \land Type(p, c2)}$

Behavioral

Invoker/invokee

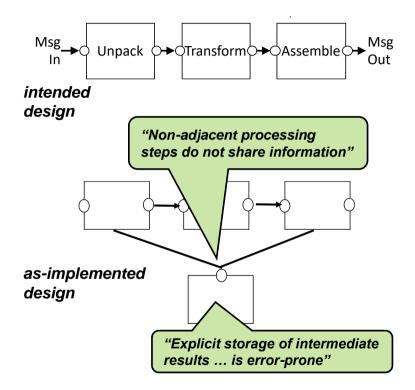
toSibling(c1, c2) =

 $\{\exists c \in C \mid (Super(c1, c) \land Super(c2, c))\}$

Alhusain (2016). Intelligent data-driven reverse engineering of software design patterns. *PhD Thesis, De Montfort University.*

Carnegie Mellon University Software Engineering Institute

Check Conformance

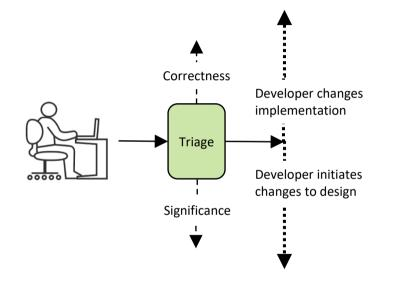


Design fragments represented as graphs enable automatic detection.

Detect nonconformances

- Check graph of extracted design fragment for agreement with intended design fragment to locate inconsistencies.
- Augment with checks against canonical design knowledge relevant to design fragment.

Continuous Integration Workflow



Detecting nonconformances produces greatest value when issues are exposed close to the time of injection.

Integrate with Jenkins CI tool to enable an empirical evaluation of the use of automation.

Use developer feedback in rating each nonconformance to improve results.

- Correctness—Improve design extraction by providing new labeled data.
- Significance—Improve adaptive filtering by capturing context-specific rules and exceptions.

Looking Ahead



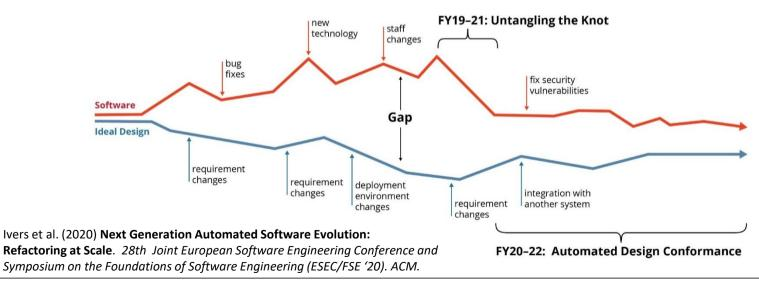
- Build out infrastructure: representation, features, design knowledge, and conformance.
- Assemble open source data and initial analyses.
- Broaden the palette: more design knowledge and conformance checks.
- Implement adaptive filtering.

- Fine-tune conformance checking.
- Validate with experienced developers.
- Ready to pilot conformance checking for C++ software.

Next Generation Automation for Software Evolution

Advance the state of the art where automation can

- keep software aligned with needs
- bring projects back into alignment
- realize changes sketched by developers in the language of design



Carnegie Mellon University Software Engineering Institute Automated Design Conformance during Continuous Integration © 2020 Carnegie Mellon University

Project Team Members



Robert Nord Ben Cohen Shane Ficorilli James Ivers

John Klein Lena Pons Chris Seifried

Carnegie Mellon University Software Engineering Institute Automated Design Conformance during Continuous Integration © 2020 Carnegie Mellon University