



How Bad is the Insider Threat?

#### © 2013 Carnegie Mellon University

#### **NO WARRANTY**

THIS MATERIAL OF CARNEGIE MELLON UNIVERSITY AND ITS SOFTWARE ENGINEERING INSTITUTE IS FURNISHED ON AN "AS-IS" BASIS. CARNEGIE MELLON UNIVERSITY MAKES NO WARRANTIES OF ANY KIND, EITHER EXPRESSED OR IMPLIED, AS TO ANY MATTER INCLUDING, BUT NOT LIMITED TO, WARRANTY OF FITNESS FOR PURPOSE OR MERCHANTABILITY. **EXCLUSIVITY, OR RESULTS OBTAINED FROM USE OF THE MATERIAL. CARNEGIE MELLON** UNIVERSITY DOES NOT MAKE ANY WARRANTY OF ANY KIND WITH RESPECT TO FREEDOM FROM PATENT, TRADEMARK, OR COPYRIGHT INFRINGEMENT.

This presentation may be reproduced in its entirety, without modification, and freely distributed in written or electronic form without requesting formal permission. Permission is required for any other use. Requests for permission should be directed to the Software Engineering Institute at permission@sei.cmu.edu.

This work was created in the performance of Federal Government Contract Number FA8721-05-C-0003 with Carnegie Mellon University for the operation of the Software Engineering Institute, a federally funded research and development center. The government of the United States has a royalty-free government-purpose license to use, duplicate, or disclose the work, in whole or in part and in any manner, and to have or permit others to do so, for government purposes pursuant to the copyright license under the clause at 252.227-7013.

CERT® is a registered mark owned by Carnegie Mellon University.







#### How Bad Is the Insider Threat?

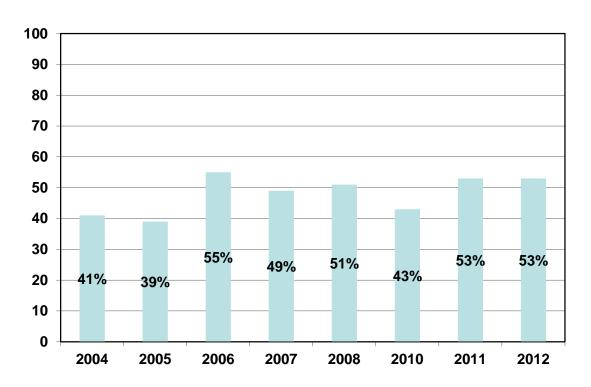
CSO Magazine, USSS, CERT & Deloitte

501 respondents

Percentage of Participants Who Experienced an Insider Incident

34% of organizations have more than 5000 employees

40% of organizations have less than 500 employees





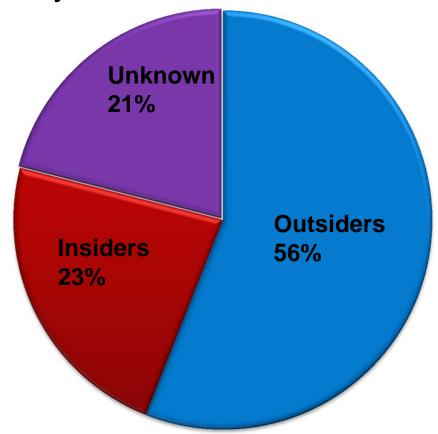


53 % of respondents	Damage caused by insider attacks more damaging than outsider attacks			
Most common insider cyber incident				
Unintentional exposure of private or sensitive data		(34%)		
Theft of intellectual property (IP)		(34%)		
Unauthorized access to/ use of information, systems or networks		(30%)		
Theft of other (proprietary) info including customer records, financial records, etc		(31%)		





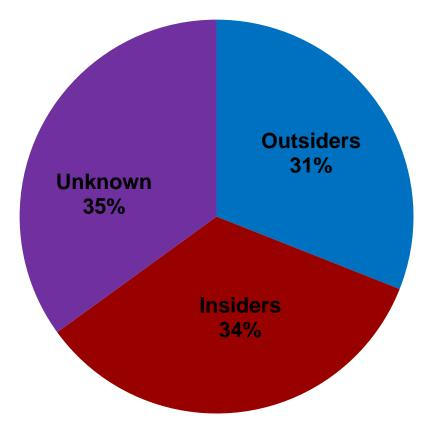
What percent of the Electronic Crime events are known or suspected to have been caused by :





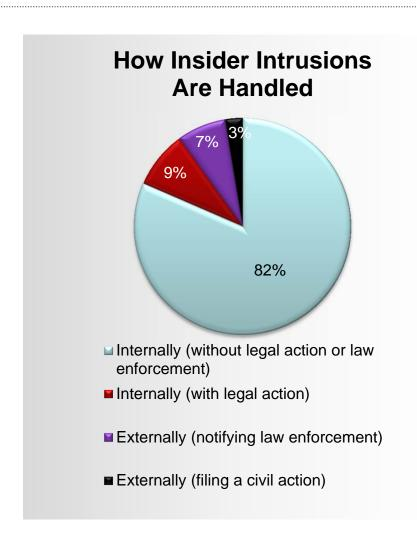


Which Electronic Crimes were more costly or damaging to your organization, those perpetrated by:









Reason(s) CyberCrimes were not referred for legal action				
	2012	2011		
Damage level insufficient to warrant prosecution	36%	40%		
Lack of evidence/not enough information to prosecute	36%	34%		
Could not identify the individual/ individuals responsible for committing the eCrime	32%	37%		
Concerns about negative publicity	9%	14%		
Concerns about liability	7%	9%		
Concerns that competitors would use incident to their advantage	6%	7%		
Prior negative response from law enforcement	5%	6%		
Unaware that we could report these crimes	5%	4%		
L.E. suggested incident was national security related	4%	4%		
Other	12%	11%		
Don't know	28%	20%		





#### Percentage of insiders versus outsiders

