

Pittsburgh, PA 15213-3890

Developing Enterprise-Wide Measures for Tracking Performance of Acquisition Organizations

Wolfhart Goethert

Software Engineering Institute Carnegie Mellon University Pittsburgh, PA 15213-3890

Sponsored by the U.S. Department of Defense © 2002 by Carnegie Mellon University



Purpose of Overall Effort

Develop a methodology to define enterprise-wide measures that reflect the "health" of a government organization that supports acquisition.

Apply methodology to ensure alignment between the enterprise-level goals of an organization and the measures used to characterize that organization's performance.

Use these measures as a guide to their overall performance and performance improvement effort.



Overview Outline

Methodology

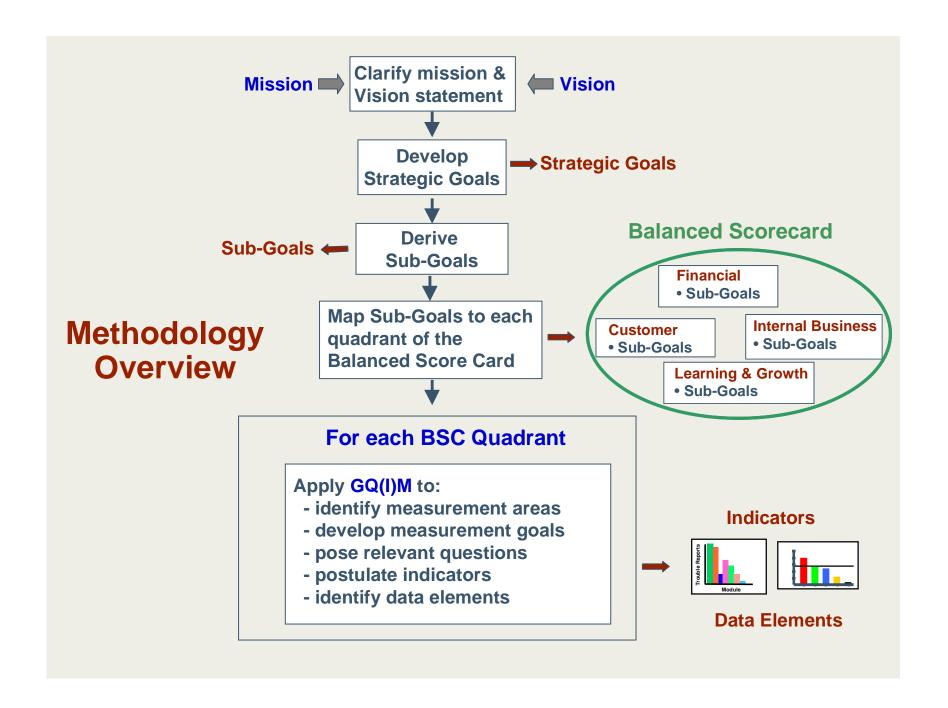
Major components

- BSC
- GQ(I)M

Example use

- Initial measurement areas
- Indicators

Summary





Major Components

GQ(I)M

 Align measures with goals; ensure measures selected will be used

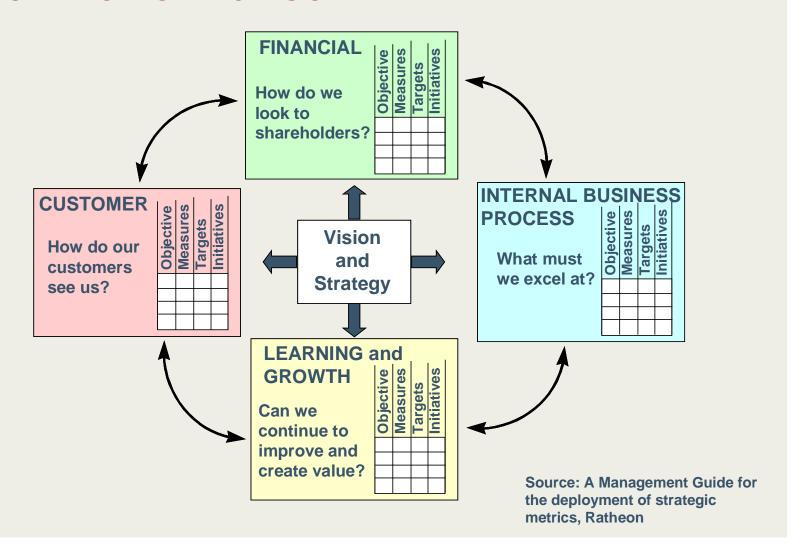
Balanced Scorecard

• Ensure set of measures provides coverage of all elements of performance; avoid hidden trade-offs

Process Model of Performance

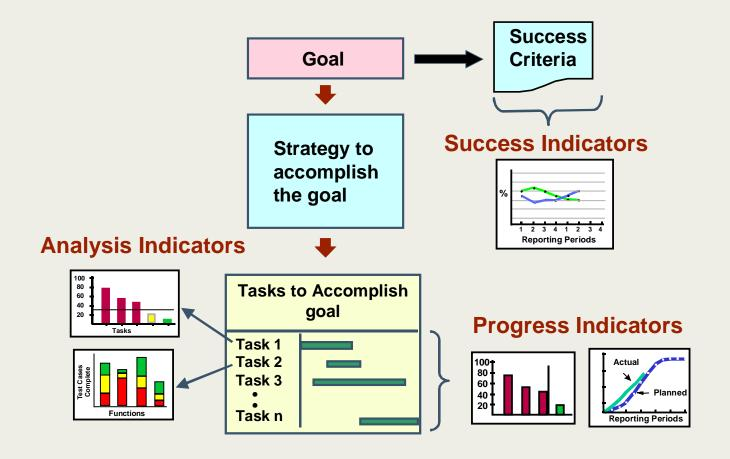
• Select measures that are most meaningful with respect to selected areas of performance; prefer outcome then output measures over process and input measures

A Balanced Scorecard Perspective on Performance



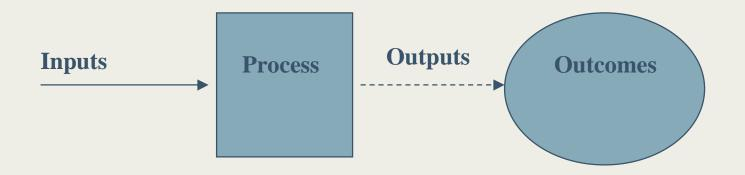


Success Vs Progress Indicators





Identifying Potential Measures: A Process Model of Performance



Potential Measures

Resources consumed

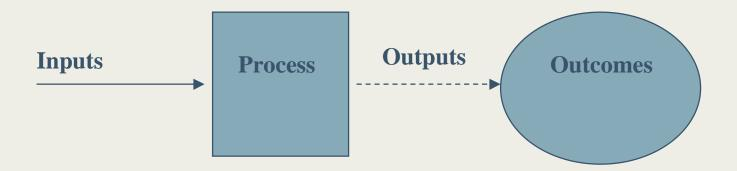
Throughput, tasks

Products and services

Impact on customer or user



Identifying Potential Measures: A Process Model of Performance



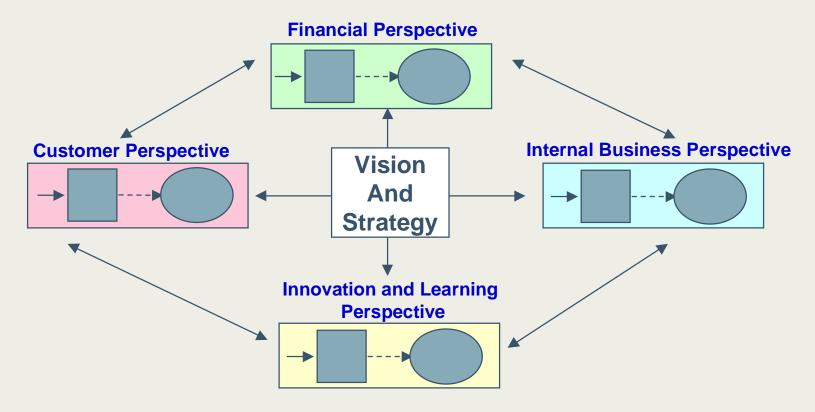
Goal: Increase Customer Satisfaction

Inputs - dollars spent on customer service training, dollars spent on quality assurance Process - number of work product inspections performed, number of tests performed Outputs – number of new features released, resolution time for customer service calls Outcomes: trends in customer satisfaction survey data, number of defects reported after release



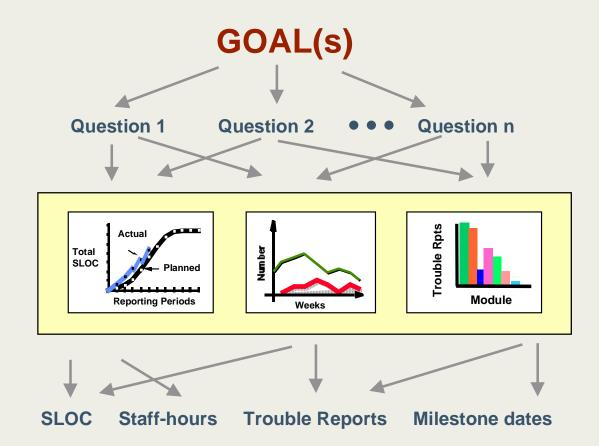
Balanced Scorecard Perspective:

A Multi-dimensional view



Source: Kaplan and Norton, "Putting the Balanced Scorecard to Work" Harvard Business Review, Sept-Oct 1993

Defining Indicators & Measures Based Upon Goals





Overview Outline

Methodology

Major components

- BSC
- GQ(I)M



Example use

- Initial measurement areas
- Indicators

Summary



Organization

Example based on aggregate of several organizations with similar characteristics

- Government agency consisting of 300 management, administrative, and technical personnel
- Development, maintenance and enhancement of system components of fielded systems, and acquisition



Use of Methodology - Example

Mission

Develop, acquirer, and maintain integrated software-intensive systems



Measurement Workshop

Purpose

- Clarify Mission and Vision
- Develop Strategic Goals
- Derive Sub-Goals
- Map sub-goals to each quadrant of the BSC



Strategic Goals



Sub-Goals

Internal Business

- Quality deficiencies
- Available resources
- Etc.

Financial

- Funding stability
- Delivered costs
- Etc.

Customer

- Timeliness
- Responsiveness
- Communication
- Relationship
- Quality of products
- Etc.

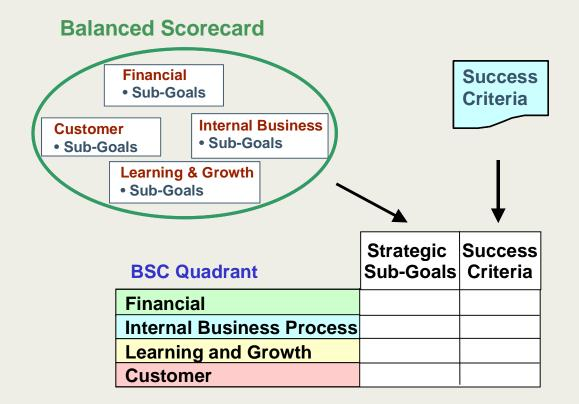
Learning and Growth

- Enhance staff capability
- Improvement quality
- Etc.

© 2002 by Carnegie Mellon University



Success Criteria





Typical Questions Related to Sub-Goals

Customers' Viewpoint

- What is important to our customer? What are the customers' "hot buttons"?
- How do our customers evaluate timeliness?
- What does the customer consider a quality product?
 Are there any standards or goals currently set by the customer?
- How and what do our customers currently evaluate our organization?
- Etc.



Initial Measurement Areas

Customer

Customer satisfaction with delivered product Compliance with customer requirements On time delivery

Financial

Funding stability
Trend in Expenses

Internal Business

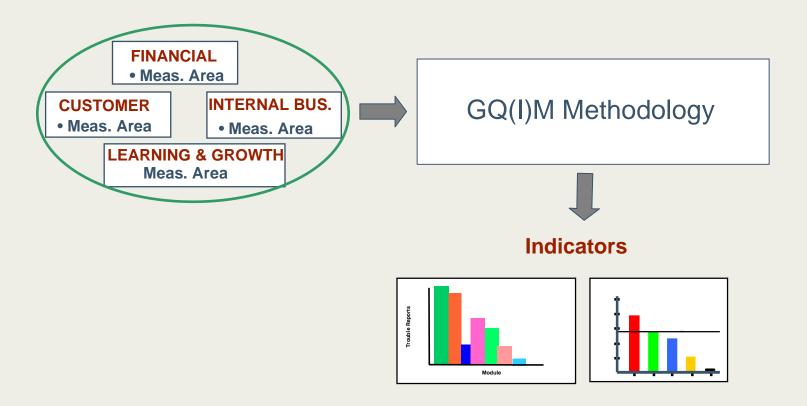
Availability and capability of resources (staff)
Status of open deficiencies in delivered projects
Timeliness of projects completion

Innovation & Learning

CMM level
Trend in employee satisfaction
Meeting functional requirements



Measurement Areas to Indicators





Internal Business

Status of Open Deficiencies in Delivered Projects

Number of Deficiencies That Have Been Open x Days							
Severity Levels	x < 30	30 < x ≥ 60	60 < x ≥ 90	x > 90	Totals		
Severity 1	2	1			3		
Severity 2	3	1	1		5		
Severity 3	3	2	1	1	7		
Severity 4	4	3	3	2	12		
Severity 5	8	6	3	3	20		
Totals	20	13	8	6	47		



Internal Business

Availability and Capability of Resources (Staff)

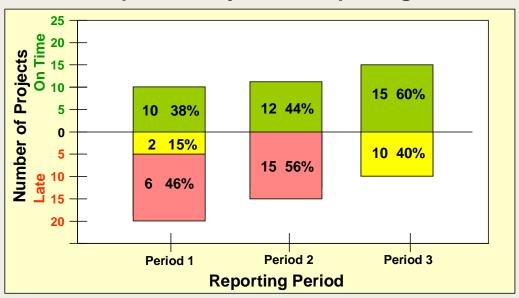
			FY 99		FY 00		FY 01	
			#	%	#	%	#	%
	GOAL	Entry Level						
E&S	40%	Journeyman						
		High Grade						
	GOAL	Entry Level]				
Tech	45%	Journeyman]				
		High Grade						
Other	GOAL 15%	Entry Level						
		Journeyman]				
		High Grade						

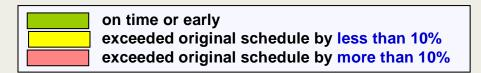


Internal Business

Timeliness of Project Completion

Completed Projects in Reporting Period





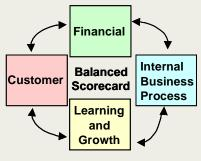


Summary of Initial Results

- Satisfied with delivered Product
- Compliant with requirements
- On-time delivery

Compliance with customer requirements							
Total Systems	Fu Compl		Partial Compliance				
	#	%	#	%	l		

- Funding stability
- Trend in Expenses



• Avail. & capability of staff

Personnel

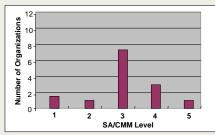
Travel Training Misc

Contract

Services

Purchases

- Status of open deficiencies
- Timeliness of project completion
- Trend in employee satisfactionMeeting functional requirements
- CMM Level




Severity	Number of Deficiencies That Have Been Open x Days Severity						
Levels	x < 30	30 < x ≥ 60	60 < x ≥ 90	x > 90	Totals		
Severity 1	2	1			3		
Severity 2	3	1	1		5		
Severity 3	3	2	1	1	7		
Severity 4	4	3	3	2	12		
Severity 5	8	6	3	3	20		
Totals	20	13	8	6	47		



Indicator Documentation

Documents the why, what, who, when, where, and how





Overview Outline

Methodology

Major components

- BSC
- GQ(I)M

Example use

- Initial measurement areas
- Indicators



Summary



Summary

The approach, using the BSC and GQ(I)M, provides a systematic way to obtain indicators and measures that reflect the health and performance of the organization.

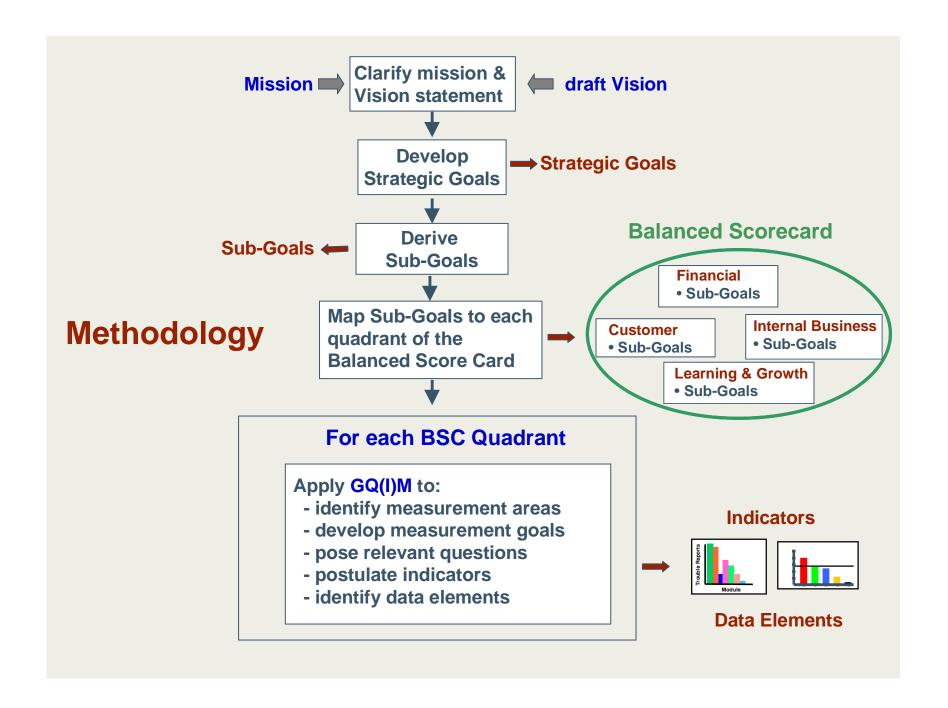
The approach uses an organization's vision and mission statements to identify and clarify strategic goals and sub-goals.

The sub-goals are mapped to the balanced scorecard.

The GQ(I)M methodology is then used to identify measures and indicators

Bottom Line

We tried it; It worked; Now maturing methodology





Back-up Material



Some Definitions

Performance Management

"The use of performance measurement information to help set agreed-upon performance goals, allocate and prioritize resources, inform managers to either confirm or change current policy or program directions to meet those goals, and report on the success in meeting those goals."

Performance Measurement

"A process of assessing progress towards achieving predetermined goals, including information on [efficiency, quality, and] outcomes....

Source: "Serving the American Public: Best practices in performance measurement," June 1997.